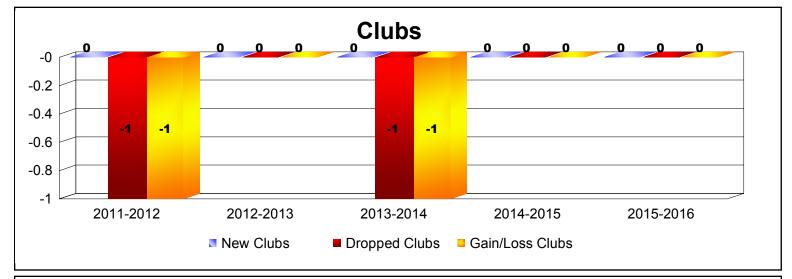
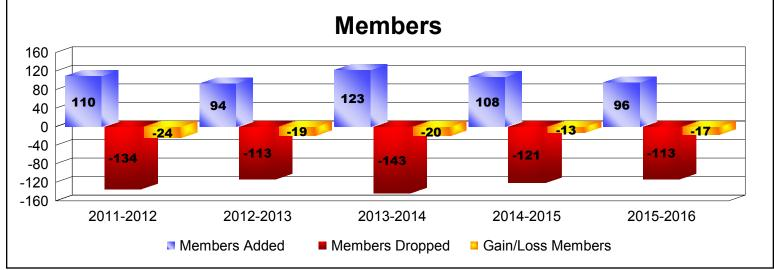
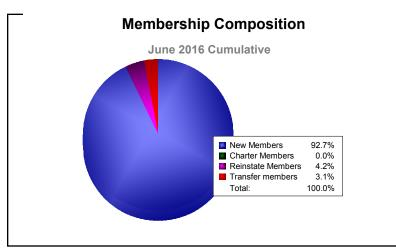
District 20 S

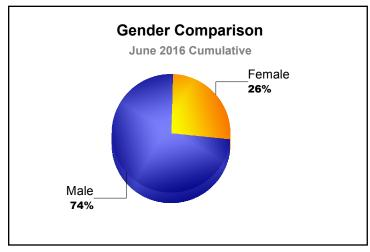
As of June 2016 Cumulative

Year	New Clubs	Dropped Clubs	Gain/ Loss Clubs	New Members	Charter Members	Reinstate Members	Transfer Members	Total Member Added	Total Members Dropped	Gain/ Loss Members
2011-2012	0	-1	-1	101	0	7	2	110	-134	-24
2012-2013	0	0	0	88	0	2	4	94	-113	-19
2013-2014	0	-1	-1	115	0	8	0	123	-143	-20
2014-2015	0	0	0	100	1	6	1	108	-121	-13
2015-2016	0	0	0	89	0	4	3	96	-113	-17
Average	0	0	0	99	0	5	2	106	-125	-19









MBR0065 Page 1 of 1 9/15/2016 10:41:31AM